# KHSAA Basketball - Game Box Score Wayne County Cardinals vs. Boone County Lady Rebels

Date: 03/24/2004 Time: 2:00 pm CST Site: Diddle Arena-Bowling Green, KY Attendance: 4210

|                   |                                  |       |            |          | Visitors: | <b>Boone Cour</b> | ty Lady Re | ebels   |    |                           |         |            |    |       |
|-------------------|----------------------------------|-------|------------|----------|-----------|-------------------|------------|---------|----|---------------------------|---------|------------|----|-------|
| Name              | Р                                | FG    | 3 Pt       | FT       | PTS       | ORB               | DRB        | TR      | PF | AST                       | то      | BS         | ST | MIN   |
| * Megan Fletche   | er                               | 5/14  | 2/2        | 0/0      | 16        | 1                 | 2          | 3       | 5  | 3                         | 3       | 0          | 2  | 31:25 |
| Jo Switzer        |                                  | 0/0   | 0/0        | 0/0      | 0         | 0                 | 0          | 0       | 0  | 0                         | 0       | 0          | 0  | DNP   |
| Lauren Brownin    | g                                | 0/0   | 0/0        | 0/0      | 0         | 0                 | 1          | 1       | 0  | 0                         | 0       | 0          | 0  | 0:17  |
| Renee Dailey      | •                                | 4/5   | 1/2        | 1/7      | 12        | 2                 | 1          | 3       | 5  | 1                         | 2       | 0          | 2  | 28:4  |
| Meredith Reed     |                                  | 0/0   | 0/0        | 0/0      | 0         | 0                 | 0          | 0       | 0  | 0                         | 0       | 0          | 0  | 0:42  |
| * Tangie Sellers  | ;                                | 1/3   | 0/2        | 0/0      | 2         | 2                 | 5          | 7       | 4  | 1                         | 4       | 0          | 1  | 25:2  |
| * Alicia Williams |                                  | 0/2   | 2/2        | 2/2      | 8         | 0                 | 3          | 3       | 2  | 2                         | 2       | 0          | 1  | 27:2  |
| Ashley Griffith   |                                  | 0/0   | 0/0        | 0/0      | 0         | 0                 | 0          | 0       | 0  | 0                         | 0       | 0          | 0  | 0:17  |
| Krista Whalen     |                                  | 0/1   | 0/2        | 2/2      | 2         | 0                 | 1          | 1       | 0  | 2                         | 2       | 0          | 0  | 17:4  |
| Jackie Hicks      |                                  | 0/0   | 0/0        | 0/0      | 0         | 0                 | 0          | 0       | 0  | 0                         | 0       | 0          | 0  | 0:17  |
| Carissa Sester    |                                  | 0/0   | 0/0        | 0/0      | 0         | 0                 | 0          | 0       | 0  | 0                         | 0       | 0          | 0  | 0:17  |
| * Katie Madden    |                                  | 2/6   | 0/0        | 3/4      | 7         | 4                 | 5          | 9       | 3  | 0                         | 0       | 0          | 0  | 23:5  |
| Heather Findley   | ,                                | 0/0   | 0/0        | 0/0      | 0         | 0                 | 0          | 0       | 0  | 0                         | 0       | 0          | 1  | 3:27  |
| Amber Meimanı     |                                  | 0/0   | 0/0        | 0/0      | 0         | 0                 | 0          | 0       | 0  | 0                         | 0       | 0          | 0  | 0:17  |
| Jessica Wyzevi    |                                  | 0/0   | 0/0        | 0/0      | 0         | Ö                 | 0          | 0       | 0  | 0                         | 0       | 0          | 0  | DNF   |
| Team              | 011                              | 0/0   | 0/0        | 0/0      | · ·       | 1                 | 0          | 1       | O  | O                         | 1       | O          | U  | Divi  |
| Totals            |                                  | 12/31 | 5/10       | 8/15     | 47        | 10                | 18         | 28      | 19 | 9                         | 14      | 0          | 7  | 160   |
|                   | 2 PT FG                          |       | Half       | 5/14     | 35.7%     | 2nd Half          | 7/17       | 41.29   |    | Game                      | 12/31   | 38.7%      | -  | .00   |
|                   | 3 PT FG                          |       | Half       | 2/4      | 50.0%     | 2nd Half          | 3/6        | 50.09   |    | Game                      | 5/10    | 50.0%      |    |       |
|                   | Free Throws                      |       | Half       | 4/7      | 57.1%     | 2nd Half          | 4/8        | 50.0%   |    | Game                      | 8/15    | 53.3%      |    |       |
|                   | Tice illions                     | 130   | ı ıaıı     | 7//      |           |                   |            |         | U  | Carric                    | 0/10    | 00.070     |    |       |
|                   |                                  |       |            |          |           | Wayne Cou         | •          |         |    |                           |         |            |    |       |
| Name              | Р                                | FG    | 3 Pt       | FT       | PTS       | ORB               | DRB        | TR      | PF | AST                       | то      | BS         | ST | MIN   |
| * Kenita Ball     |                                  | 2/3   | 0/3        | 7/8      | 11        | 0                 | 0          | 0       | 2  | 5                         | 4       | 0          | 0  | 32:0  |
| Kara Gothrup      |                                  | 0/0   | 0/0        | 0/0      | 0         | 0                 | 0          | 0       | 0  | 0                         | 0       | 0          | 0  | DNF   |
| Mandi Perkins     |                                  | 0/0   | 0/0        | 0/0      | 0         | 0                 | 0          | 0       | 0  | 1                         | 1       | 0          | 0  | 6:02  |
| Heather Stearns   | 3                                | 0/0   | 0/0        | 0/0      | 0         | 0                 | 0          | 0       | 0  | 0                         | 0       | 0          | 0  | DNF   |
| Courtney Dunca    | an                               | 0/0   | 0/2        | 0/0      | 0         | 0                 | 0          | 0       | 2  | 0                         | 0       | 0          | 0  | 12:5  |
| Lindsey Jones     |                                  | 0/0   | 0/0        | 0/0      | 0         | 0                 | 0          | 0       | 0  | 0                         | 0       | 0          | 0  | 0:50  |
| * Natalie Brown   |                                  | 1/1   | 1/2        | 2/4      | 7         | 0                 | 0          | 0       | 4  | 2                         | 1       | 1          | 0  | 22:0  |
| * Ashley Bell     |                                  | 5/6   | 1/2        | 8/14     | 21        | 2                 | 9          | 11      | 5  | 0                         | 5       | 1          | 2  | 29:4  |
| * Sarah Wixson    |                                  | 2/3   | 1/4        | 0/2      | 7         | 0                 | 3          | 3       | 2  | 1                         | 0       | 0          | 2  | 26:4  |
| Lindsey Dishma    | ın                               | 0/0   | 0/0        | 0/0      | 0         | 0                 | 0          | 0       | 0  | 0                         | 0       | 0          | 0  | DNF   |
| * Latoyia Green   |                                  | 1/1   | 2/4        | 0/0      | 8         | 0                 | 2          | 2       | 0  | 1                         | 1       | 0          | 1  | 29:3  |
| Brittany Gregory  | /                                | 0/0   | 0/0        | 0/0      | 0         | 0                 | 0          | 0       | 0  | 0                         | 0       | 0          | 0  | DNF   |
| Chelsey Smith     |                                  | 0/0   | 0/0        | 0/0      | 0         | 0                 | 0          | 0       | 0  | 0                         | 0       | 0          | 0  | DNF   |
| Tiffany Dobbs     |                                  | 0/0   | 0/0        | 0/0      | 0         | 0                 | 0          | 0       | 0  | 0                         | 0       | 0          | 0  | DNF   |
| Whitney Neal      |                                  | 0/0   | 0/0        | 0/0      | 0         | 0                 | 0          | 0       | 0  | 0                         | 0       | 0          | 0  | DNF   |
| Team              |                                  |       |            |          |           | 0                 | 4          | 4       |    |                           |         |            |    |       |
| Totals            |                                  | 11/14 | 5/17       | 17/28    | 54        | 2                 | 18         | 20      | 15 | 10                        | 12      | 2          | 5  | 160   |
|                   | 2 PT FG                          | 1st   | Half       | 2/3      | 66.7%     | 2nd Half          | 9/11       | 81.8    | %  | Game                      | 11/14   | 78.6%      |    |       |
|                   | 3 PT FG                          | 1st   |            | 4/13     | 30.8%     | 2nd Half          | 1/4        | 25.0    |    | Game                      | 5/17    | 29.4%      |    |       |
|                   | Free Throws                      | 1st   |            | 4/6      | 66.7%     | 2nd Half          | 13/22      | 59.1    |    | Game                      | 17/28   | 60.7%      |    |       |
|                   |                                  |       | <b>D</b>   | 14/      |           |                   | D          | 147-    |    |                           |         | D 14/      |    |       |
|                   | Free Throw Pts                   | l     | Воо        | Way      | 3Pt Point | _                 | Boo        | Wa      |    | ts/Posses                 | _:      | Boo Way    |    |       |
|                   |                                  |       | 8          | 17<br>10 |           | s<br>nce Points   | 15<br>9    | 15<br>4 |    | ts/Posses<br>Its off Bend |         | 0.90 1.00  |    |       |
|                   | Pts off Turnovers Total Rebounds | •     | 13<br>28   | 19<br>20 | Team Re   |                   | 1          | 4       | -  | ead Ball F                |         | 2 0<br>4 5 |    |       |
|                   | Off Rebound %                    |       | 26<br>35.7 | 10.0     | Def Rebo  |                   | 90.0       | 64.     | _  | otal Rebou                |         | 58.3 41.7  |    |       |
|                   | 3Pt Efficiency                   |       | -24.2      | -23.0    | Def. Stop |                   | 30.0       | 32      |    | otal Rebot<br>Pts/Shot    | A11G /U | 0.98 1.20  |    |       |
|                   | Technical Fouls                  | Bo    |            | 20.0     | None      | •                 | 50         | 32      |    | 13/01/01                  |         | 0.50 1.20  |    |       |
|                   | i edililical i duls              | Wa    |            |          | None      |                   |            |         |    |                           |         |            |    |       |
|                   |                                  |       |            |          |           |                   |            |         |    |                           |         |            |    |       |

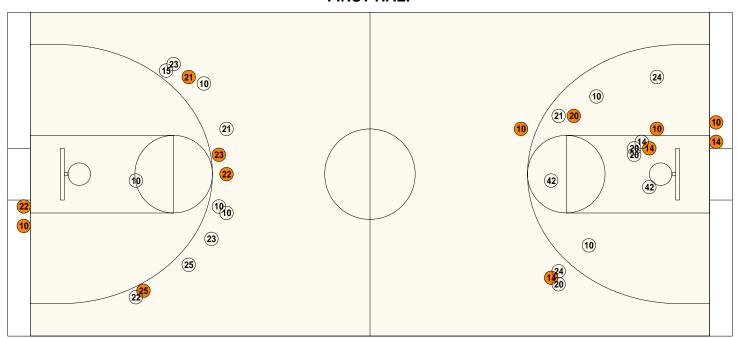
|                                 | Qtr 1 | Qtr 2 | Qtr 3 | Qtr 4 | OT 1 | OT 2 | OT 3 | OT 4 | Total |
|---------------------------------|-------|-------|-------|-------|------|------|------|------|-------|
| <b>Boone County Lady Rebels</b> | 13    | 7     | 10    | 17    | 0    | 0    | 0    | 0    | 47    |
| Wayne County Cardinals          | 9     | 11    | 16    | 18    | 0    | 0    | 0    | 0    | 54    |

**Largest Lead** Way 48 Boo 36 (12 pts) **Lead Changes** 3 **Number of Ties** 1 **Comments:** None

KHSAA Basketball - Game Shot Chart

Wayne County Cardinals vs Boone County Lady Rebels
DATE: 03/24/2004 TIME: 2:00 pm CST SITE: Diddle Arena-Bowling Green, KY

## **FIRST HALF**



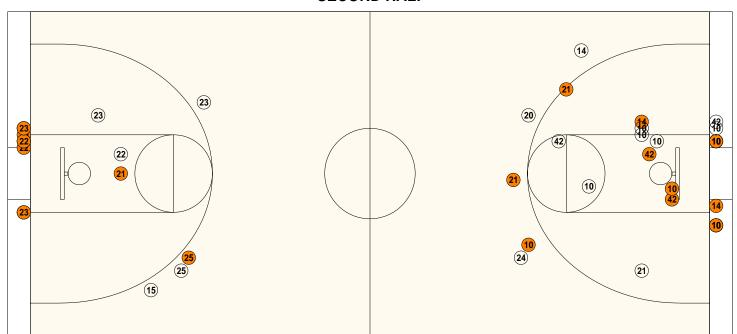
## **Wayne County**

Pts Pts **Shooting** 2FG 2/3 (66.7%) Pts/Shot 1.05 3FG 4/13 (30.8%) 12 2nd Eff Pts Pts off TO's TFG 6/16 (37.5%) 4 FT 4/6 (66.7%) 3Pt Eff -13.7 Scoring Distribution: 2FG 20.0% 3FG 60.0% FT 20.0%

#### **Boone County**

Pts Pts **Shooting** 2FG 5/14 (35.7%) Pts/Shot 0.95 10 3FG 2/4 (50.0%) 2nd Eff Pts 3 TFG 7/18 (38.9%) 9 Pts off TO's FT 4/7 (57.1%) 3Pt Eff +26.2 Scoring Distribution: 2FG 50.0% 3FG 30.0% FT 20.0%

## **SECOND HALF**

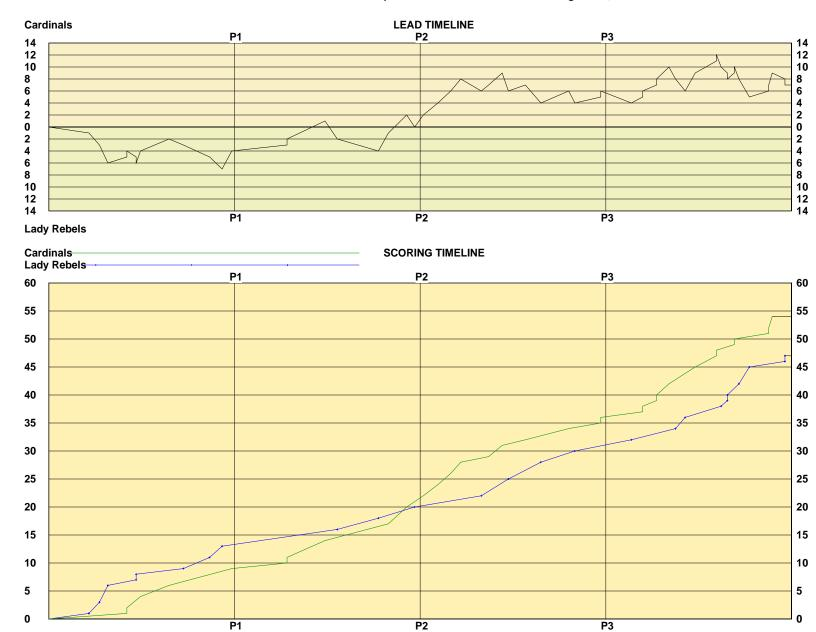


#### **Wayne County**

2FG 9/11 (81.8%) 18s Pts/Shot 1.31 3FG 1/4 (25.0%) 3 2nd Eff Pts 0 TFG 10/15 (66.7%) Pts off TO's 15 FT 13/22 (59.1%) 13 3Pt Eff -29.5 Scoring Distribution: 2FG 52.9% 3FG 8.8% FT 38.2%

#### **Boone County**

2FG 7/17 (41.2%) 14s Pts/Shot 1.00 3FG 3/6 (50.0%) 9 2nd Eff Pts 6 TFG 10/23 (43.5%) Pts off TO's 4 FT 4/8 (50.0%) 4 3Pt Eff +22.5 Scoring Distribution: 2FG 51.9% 3FG 33.3% FT 14.8% KHSAA Basketball - Scoring Timeline Report
Wayne County Cardinals vs. Boone County Lady Rebels
DATE: 03/24/2004 TIME: 2:00 pm CST SITE: Diddle Arena-Bowling Green, KY



Largest Lead Way 48 Boo 36 (12 pts) Lead Changes 3 Number of Ties 1

# KHSAA Basketball - Play by Play Report - Scoring Only (pg 1)

Wayne County Cardinals vs. Boone County Lady Rebels

Date: 03/24/2004 Time: 2:00 pm CST Site: Diddle Arena-Bowling Green, KY Attendance: 4210

| Name       | Action  | Action           | Score<br>0-1   | 1      |              | <b>Diff</b><br>-1 (L1) | Name<br>K Madden     | Action<br>FT Made   | Action                                |
|------------|---|------------------|----------------|--------|--------------|------------------------|----------------------|---------------------|---------------------------------------|
|            |   |                  | 0-3<br>0-6     | 1<br>1 | 5:49<br>5:27 |                        | R Dailey<br>R Dailey | FG Made<br>3Pt Made | M Fletcher Assist<br>T Sellers Assist |
| K Ball     | FT Made   |                  | 1-6            | 1      | 4:38         | -6<br>-5               | K Dalley             | 3Ft Made            | i Sellers Assist                      |
| K Ball     | FT Made   |                  | 2-6            | 1      | 4:38         | -3<br>-4               |                      |                     |                                       |
| C Duncan   | Personal Foul                                   |                  | 2-7            | 1      | 4:14         | -                      | K Whalen             | FT Made             |                                       |
|            |   |                  | 2-8            | 1      | 4:14         | -6                     | K Whalen             | FT Made             |                                       |
| A Bell     | Layup Made                                      | N Brown Assist   | 4-8            | 1      | 4:03         | -4                     |                      |                     |                                       |
| K Ball     | Layup Made                                      |                  | 6-8            | 1      | 2:49         | -2                     |                      |                     |                                       |
|            |   |                  | 6-9            | 1      | 2:12         | -                      | R Dailey             | FT Made             |                                       |
|            |   |                  | 6-11           | 1      | 1:04         | -                      | M Fletcher           | Layup Made          |                                       |
|            |   |                  | 6-13           | 1      | 0:32         |                        | T Sellers            | FG Made             | M Fletcher Assist                     |
| L Green    | 3Pt Made  | K Ball Assist    | 9-13           | 1      | 0:07         | -4                     |                      |                     |                                       |
|            |   | End of Perio     | d Summar       | у С    | ardinals     | s 9 Lady               | Rebels 13            |                     |                                       |
|            | Lead: Cardinals 6 Lac<br>Period: Cardinals 6 La |                  |                |        |              |                        | Load                 | Lead Changes        | : 1 Ties: 0<br>es: 0 (this period)    |
| Leau III F | 6 for 9 oppo p                                  |                  |                | Tu     | rnovers      |                        | Leac                 | 2 for 2 op          |                                       |
|            | 1 for 2 pts                                     | 13               |                |        | Chance       |                        |                      | 2 for 1             | •                                     |
|            | 3/7 for 42.9 %                                  | ,<br>0           |                |        | ld Goal      |                        |                      | 4/10 for 4          | •                                     |
|            | 2/4 for 50.0 %                                  |                  |                |        | e Throw      |                        |                      | 4/6 for 66          |                                       |
| A Bell     | FT Made   |                  | 10-13          | 2      | 5:44         | -3                     | R Dailey             | Personal Foul       |                                       |
| A Bell     | FT Made   |                  | 11-13          | 2      | 5:44         |                        | ,                    |                     |                                       |
| A Bell     | 3Pt Made  | L Green Assist   | 14-13          | 2      | 4:06         | +1 (L2)                |                      |                     |                                       |
|            |   |                  | 14-16          | 2      | 3:34         | -2 (L3)                | M Fletcher           | 3Pt Made            | A Williams Assist                     |
|            |   |                  | 14-18          | 2      | 1:48         |                        | M Fletcher           | FG Made             |                                       |
| N Brown    | 3Pt Made  | M Perkins Assist | 17-18          | 2      | 1:22         | -1                     |                      |                     |                                       |
| S Wixson   | 3Pt Made  | K Ball Assist    | 20-18          | 2      | 0:35         | +2 (L4)                |                      |                     |                                       |
|            |   |                  | 20-20          | 2      | 0:14         | (T1)                   | R Dailey             | Layup Made          |                                       |
|            |   | End of Period    | d Summary      | / Ca   | ardinals     | 20 Lady                | y Rebels 20          |                     |                                       |
|            | Lead: Cardinals 6 Lac                           |                  |                |        |              |                        |                      | Lead Changes        |                                       |
| Leau III F | Period: Cardinals 9 La<br>1 for 0 oppo p        |                  |                | т.,    | rnovers      | •                      | Lead                 | 4 for 2 op          | es: 1 (this period)                   |
|            | 1 for 2 pts                                     | เธ               |                |        | Chance       |                        |                      | 2 for 2             |                                       |
|            | 3/9 for 33.3 %                                  | <b>'</b>         |                |        | ld Goal      |                        |                      | 3/8 for 37          |                                       |
|            | 2/2 for 100 %                                   |                  |                |        | e Throw      |                        |                      | 0/1 for 0.          |                                       |
| A Bell     | Lovup Modo                                      |                  | 22-20          | 3      | 7:52         | . 2                    |                      |                     |                                       |
| N Brown    | Layup Made<br>FG Made                           |                  | 24-20          | 3      | 7:52         |                        |                      |                     |                                       |
| K Ball     | Layup Made                                      | S Wixson Assist  | 24-20<br>26-20 | 3      | 6:41         |                        |                      |                     |                                       |
| L Green    | Layup Made                                      | K Ball Assist    | 28-20          | 3      | 6:15         | _                      |                      |                     |                                       |
| L 010011   | Layup Mauc                                      | IX Daii / Issist | 28-22          | 3      | 5:22         |                        | M Fletcher           | Layup Made          |                                       |
| A Bell     | FT Made   |                  | 29-22          | 3      | 5:03         | _                      | 1 10101101           | Layap Made          |                                       |
| A Bell     | Layup Made                                      |                  | 31-22          | 3      | 4:28         |                        |                      |                     |                                       |
|            | ,, ,,,,,,,,                                     |                  | 31-25          | 3      | 4:12         |                        | A Williams           | 3Pt Made            | M Fletcher Assist                     |
| K Ball     | FT Made   |                  | 32-25          | 3      | 3.28         |                        |                      |                     |                                       |

32-25

32-28

34-28

34-30

K Ball Assist

FT Made

Layup Made

K Ball

S Wixson

3

3

3

3:28 +7

2:48 +4

1:36 +6

1:20 +4

M Fletcher

K Madden

3Pt Made

FG Made

A Williams Assist

R Dailey Assist

# KHSAA Basketball - Play by Play Report - Scoring Only (pg 2) Wayne County Cardinals vs. Boone County Lady Rebels

Date: 03/24/2004 Time: 2:00 pm CST Site: Diddle Arena-Bowling Green, KY Attendance: 4210

| <b>Name</b><br>K Ball<br>K Ball | <b>Action</b><br>FT Made<br>FT Made   | Action             | <b>Score</b> 35-30 36-30 | 3<br>3        | 0:13<br>0:13                        | +5   | Name       | Action  | Action                        |
|---------------------------------|---|--------------------|--------------------------|---------------|-------------------------------------|------|------------|---|-------------------------------|
| I                               | Largest Lead: Cardinals 31 Lady<br>Lead in Period: Cardinals 31 Lady<br>1 for 2 oppo pts<br>0 for 0 pts<br>6/9 for 66.7 % |                    | ummary                   | Turn<br>2nd C | nals 36<br>overs<br>hances<br>Goals |      |            | Lead Changes: 4<br>I Changes: 0 Ties:<br>4 for 6 oppo<br>1 for 0 pts<br>4/10 for 40.0 | : 0 (this period)<br>pts<br>s |
|                                 | 4/7 for 57.1 %  |                    |                          | Free          | Throws                              |      |            | 0/0 for 0.00  | %                             |
|                                 |   |                    | 36-32                    | 4             | 6:54                                | +4   | K Madden   | Putback Made  |                               |
| K Ball                          | FT Made   |                    | 37-32                    | 4             | 6:25                                | +5   | K Madden   | Personal Foul   |                               |
| K Ball                          | FT Made   |                    | 38-32                    | 4             | 6:25                                | +6   | T Waddon   | r Groomar r Gar   |                               |
| A Bell                          | FT Made   |                    | 39-32                    | 4             | 5:49                                | +7   |            |   |                               |
| A Bell                          | FT Made   |                    | 40-32                    | 4             | 5:49                                | +8   |            |   |                               |
| A Bell                          | Layup Made  |                    | 42-32                    | 4             | 5:17                                | +10  |            |   |                               |
|                                 | .,,,  |                    | 42-34                    | 4             | 5:00                                | +8   | R Dailey   | FG Made   |                               |
|                                 |   |                    | 42-36                    | 4             | 4:35                                | +6   | M Fletcher | Layup Made  |                               |
| L Greei                         | n 3Pt Made  | K Ball Assist      | 45-36                    | 4             | 4:09                                | +9   |            | , ,   |                               |
| A Bell                          | Layup Made  |                    | 47-36                    | 4             | 3:14                                | +11  |            |   |                               |
| A Bell                          | FT Made   |                    | 48-36                    | 4             | 3:14                                | +12  | R Dailey   | Personal Foul   |                               |
|                                 |   |                    | 48-38                    | 4             | 3:02                                | +10  | M Fletcher | Putback Made  |                               |
| K Ball                          | Personal Foul   |                    | 48-39                    | 4             | 2:46                                | +9   | A Williams | FT Made   |                               |
|                                 |   |                    | 48-40                    | 4             | 2:46                                | +8   | A Williams | FT Made   |                               |
| A Bell                          | FT Made   |                    | 49-40                    | 4             | 2:28                                | +9   | M Fletcher | Personal Foul   |                               |
| A Bell                          | FT Made   |                    | 50-40                    | 4             | 2:28                                | +10  |            |   |                               |
|                                 |   |                    | 50-42                    | 4             | 2:16                                | +8   | R Dailey   | Layup Made  | K Whalen Assist               |
|                                 |   |                    | 50-45                    | 4             | 1:49                                | +5   | A Williams | 3Pt Made  | K Whalen Assist               |
| N Brow                          | n FT Made   |                    | 51-45                    | 4             | 0:59                                | +6   |            |   |                               |
| N Brow                          | n FT Made   |                    | 52-45                    | 4             | 0:59                                | +7   |            |   |                               |
| S Wixs                          | on Layup Made   | N Brown Assist     | 54-45                    | 4             | 0:50                                | +9   |            |   |                               |
|                                 |   |                    | 54-46                    | 4             | 0:17                                | +8   | K Madden   | FT Made   |                               |
|                                 |   |                    | 54-47                    | 4             | 0:17                                | +7   | K Madden   | FT Made   |                               |
|                                 |   | End of Period S    | ummarv                   | Cardi         | nals 54                             | Ladv | Rebels 47  |   |                               |
|                                 | Largest Lead: Cardinals 48 Lady<br>Lead in Period: Cardinals 48 Lady  | Rebels 36 (12 pts) | <b>y</b>                 | _             |                                     | ,    |            | Lead Changes: 4<br>I Changes: 0 Ties:   |                               |

**Turnovers** 

2nd Chances

**Field Goals** 

Free Throws

4 for 2 oppo pts

0 for 0 pts

4/6 for 66.7 %

9/15 for 60.0 %

4 for 9 oppo pts

5 for 6 pts

6/13 for 46.2 %

4/8 for 50.0 %

|     | AL BASKETBALL BOX SCOR<br>County Lady Rebels vs Way |       | ounty C | ardina  | ls    |        | 4/2004<br>Final B |                                      |       | Т  |    |    |       |                           | ddle A | rena<br>Green, | KY  |       |
|-----|---|-------|---------|---------|-------|--------|-------------------|--------------------------------------|-------|--|----|----|-------|---------------------------|--------|----------------|-----|-------|
|     |   | Tota  | al FG   |         | oint  | Free   | throw             | R                                    | eboun | ds   | _  |    |       |                           |        |                |     | T     |
| No. | Boone County Lady Rebels                            | FG    | FGA     | FG      | FGA   | FT     | FTA               | Off                                  | Def   | Tot  | F  | TP |       | A                         | то     | BLK            | STL | MIN   |
| 10  | Megan Fletcher                                      | 7     | 16      | 2       | 2     | 0      | 0                 | 1                                    | 2     | 3  | 5  | 16 |       | 3                         | 3      | 0              | 2   | 31:25 |
| 11  | Jo Switzer  | 0     | 0       | 0       | 0     | 0      | 0                 | 0                                    | 0     | 0  | 0  | 0  |       | 0                         | 0      | 0              | 0   | DNP   |
| 12  | Lauren Browning                                     | 0     | 0       | 0       | 0     | 0      | 0                 | 0                                    | 1     | 1  | 0  | 0  |       | 0                         | 0      | 0              | 0   | 0:17  |
| 14  | Renee Dailey  | 5     | 7       | 1       | 2     | 1      | 7                 | 2                                    | 1     | 3  | 5  | 12 |       | 1                         | 2      | 0              | 2   | 28:41 |
| 15  | Meredith Reed                                       | 0     | 0       | 0       | 0     | 0      | 0                 | 0                                    | 0     | 0  | 0  | 0  |       | 0                         | 0      | 0              | 0   | 0:42  |
| 21  | Alicia Williams                                     | 2     | 4       | 2       | 2     | 2      | 2                 | 0                                    | 3     | 3  | 2  | 8  |       | 2                         | 2      | 0              | 1   | 27:26 |
| 20  | Tangie Sellers                                      | 1     | 5       | 0       | 2     | 0      | 0                 | 2                                    | 5     | 7  | 4  | 2  |       | 1                         | 4      | 0              | 1   | 25:22 |
| 42  | Katie Madden  | 2     | 6       | 0       | 0     | 3      | 4                 | 4                                    | 5     | 9  | 3  | 7  |       | 0                         | 0      | 0              | 0   | 23:51 |
| 24  | Krista Whalen                                       | 0     | 3       | 0       | 2     | 2      | 2                 | 0                                    | 1     | 1  | 0  | 2  |       | 2                         | 2      | 0              | 0   | 17:41 |
| 43  | Heather Findley                                     | 0     | 0       | 0       | 0     | 0      | 0                 | 0                                    | 0     | 0  | 0  | 0  |       | 0                         | 0      | 0              | 1   | 3:27  |
| 23  | Ashley Griffith                                     | 0     | 0       | 0       | 0     | 0      | 0                 | 0                                    | 0     | 0  | 0  | 0  |       | 0                         | 0      | 0              | 0   | 0:17  |
| 25  | Jackie Hicks  | 0     | 0       | 0       | 0     | 0      | 0                 | 0                                    | 0     | 0  | 0  | 0  |       | 0                         | 0      | 0              | 0   | 0:17  |
| 32  | Carissa Sester                                      | 0     | 0       | 0       | 0     | 0      | 0                 | 0                                    | 0     | 0  | 0  | 0  |       | 0                         | 0      | 0              | 0   | 0:17  |
| 33  | Amber Meimann                                       | 0     | 0       | 0       | 0     | 0      | 0                 | 0                                    | 0     | 0  | 0  | 0  |       | 0                         | 0      | 0              | 0   | 0:17  |
| 44  | Jessica Wyzevich                                    | 0     | 0       | 0       | 0     | 0      | 0                 | 0                                    | 0     | 0  | 0  | 0  |       | 0                         | 0      | 0              | 0   | DNP   |
|     | Team (Included in Totals)                           |       |         |         |       |        |                   | 1                                    | 0     | 1  |    |    |       |                           | 1      |                |     |       |
|     | Totals  | 17    | 41      | 5       | 10    | 8      | 15                | 10                                   | 18    | 28   | 19 | 47 |       | 9                         | 14     | 0              | 7   | 160   |
|     | Total FG%<br>3Pt FG%:<br>FT%:                       | 1st h |         | 4 (SO.0 | )%) ´ | 2nd ha | alf 3 -           | 23 (43.5%)<br>6 (50.0%)<br>3 (50.0%) |       | Game 17 - 41 (41.5%)<br>Game 5 - 10 (50.0%)<br>Game 8 - 15 (53.3%) |    |    | )%) ´ | Deadball<br>rebounds<br>4 |        |                |     |       |
| NI- | Warman Carrette Carrette ala                        | Tota  | al FG   | 3-р     | oint  | Free   | throw             | Rebound                              |       | ds   | F  | TP |       |                           |        | BLK            | STL | T     |
| No. | Wayne County Cardinals                              | FG    | FGA     | FG      | FGA   | FT     | FTA               | Off                                  | Def   | Tot  | F  | IP |       | A                         | то     | BLK            | SIL | MIN   |
| 10  | Kenita Ball   | 2     | 6       | 0       | 3     | 7      | 8                 | 0                                    | 0     | 0  | 2  | 11 |       | 5                         | 4      | 0              | 0   | 32:00 |
| 12  | Kara Gothrup  | 0     | 0       | 0       | 0     | 0      | 0                 | 0                                    | 0     | 0  | 0  | 0  |       | 0                         | 0      | 0              | 0   | DNP   |
| 13  | Mandi Perkins                                       | 0     | 0       | 0       | 0     | 0      | 0                 | 0                                    | 0     | 0  | 0  | 0  |       | 1                         | 1      | 0              | 0   | 6:02  |
| 14  | Heather Stearns                                     | 0     | 0       | 0       | 0     | 0      | 0                 | 0                                    | 0     | 0  | 0  | 0  |       | 0                         | 0      | 0              | 0   | DNP   |
| 15  | Courtney Duncan                                     | 0     | 2       | 0       | 2     | 0      | 0                 | 0                                    | 0     | 0  | 2  | 0  |       | 0                         | 0      | 0              | 0   | 12:53 |
| 22  | Ashley Bell   | 6     | 8       | 1       | 2     | 8      | 14                | 2                                    | 9     | 11   | 5  | 21 |       | 0                         | 5      | 1              | 2   | 29:48 |
| 25  | Latoyia Green                                       | 3     | 5       | 2       | 4     | 0      | 0                 | 0                                    | 2     | 2  | 0  | 8  |       | 1                         | 1      | 0              | 1   | 29:37 |
| 23  | Sarah Wixson  | 3     | 7       | 1       | 4     | 0      | 2                 | 0                                    | 3     | 3  | 2  | 7  |       | 1                         | 0      | 0              | 2   | 26:43 |
|     | 1   |       |         |         |       |        |                   |                                      |       |  |    |    | 1     |                           | 1      | 1              | t   | 1     |

|    | Totals                    | 16 | 31 | 5 | 17 | 17 | 28 | 2 | 18 | 20 | 15 | 54 |   | 10 | 12 | 2 | 5 | 160   |
|----|---------------------------|----|----|---|----|----|----|---|----|----|----|----|---|----|----|---|---|-------|
|    | Team (Included in Totals) |    |    |   |    |    |    | 0 | 4  | 4  |    |    |   |    | 0  |   |   |       |
| 43 | Whitney Neal              | 0  | 0  | 0 | 0  | 0  | 0  | 0 | 0  | 0  | 0  | 0  |   | 0  | 0  | 0 | 0 | DNP   |
| 31 | Tiffany Dobbs             | 0  | 0  | 0 | 0  | 0  | 0  | 0 | 0  | 0  | 0  | 0  |   | 0  | 0  | 0 | 0 | DNP   |
| 34 | Chelsey Smith             | 0  | 0  | 0 | 0  | 0  | 0  | 0 | 0  | 0  | 0  | 0  |   | 0  | 0  | 0 | 0 | DNP   |
| 30 | Brittany Gregory          | 0  | 0  | 0 | 0  | 0  | 0  | 0 | 0  | 0  | 0  | 0  |   | 0  | 0  | 0 | 0 | DNP   |
| 24 | Lindsey Dishman           | 0  | 0  | 0 | 0  | 0  | 0  | 0 | 0  | 0  | 0  | 0  |   | 0  | 0  | 0 | 0 | DNP   |
| 20 | Lindsey Jones             | 0  | 0  | 0 | 0  | 0  | 0  | 0 | 0  | 0  | 0  | 0  |   | 0  | 0  | 0 | 0 | 0:50  |
| 21 | Natalie Brown             | 2  | 3  | 1 | 2  | 2  | 4  | 0 | 0  | 0  | 4  | 7  |   | 2  | 1  | 1 | 0 | 22:07 |
| 23 | Sarah Wixson              | 3  | 7  | 1 | 4  | 0  | 2  | 0 | 3  | 3  | 2  | 7  |   | 1  | 0  | 0 | 2 | 26:43 |
| 25 | Latoyia Green             | 3  | 5  | 2 | 4  | 0  | 0  | 0 | 2  | 2  | 0  | 8  |   | 1  | 1  | 0 | 1 | 29:37 |
| 22 | Ashley Bell               | 6  | 8  | 1 | 2  | 8  | 14 | 2 | 9  | 11 | 5  | 21 |   | 0  | 5  | 1 | 2 | 29:48 |
| 15 | Courtney Duncan           | 0  | 2  | 0 | 2  | 0  | 0  | 0 | 0  | 0  | 2  | 0  |   | 0  | 0  | 0 | 0 | 12:53 |
| 14 | Heather Stearns           | 0  | 0  | 0 | 0  | 0  | 0  | 0 | 0  | 0  | 0  | 0  |   | 0  | 0  | 0 | 0 | DNP   |
| 13 | Mandi Perkins             | 0  | 0  | 0 | 0  | 0  | 0  | 0 | 0  | 0  | 0  | 0  | ] | 1  | 1  | 0 | 0 | 6:02  |
| 12 | Kara Gothrup              | 0  | 0  | 0 | 0  | 0  | 0  | 0 | 0  | 0  | 0  | 0  |   | 0  | 0  | 0 | 0 | DNP   |

Total FG%:1st half 6 - 16 (37.5%) 2nd half 10 - 15 (66.7%) Game 16 - 31 (51.6%) Deadball 3Pt FG%: 1st half 4 - 13 (30.8%) FT%: 1st half 4 - 6 (66.7%) 2nd half 1 - 4 (25.0%) Game 5 - 17 (29.4%) 2nd half 13 - 22 (59.1%) Game 17 - 28 (60.7%) rebounds

Attendance: 4210 Officials: Trent Lovett, Lebaron Pettaway, Barbara Peak

Technical Fouls: None

Score by Period 1st 2nd 3rd 4th Final Record Overall Conf Boone County Lady Rebels 13 7 10 17 47 Lady Rebels Wayne County Cardinals 9 11 16 18 54 Cardinals

|                      | Cardinals L | _ady Rebe | ls       | C                    | Cardinals Lady Rebels |      |                   |      |    |  |  |
|----------------------|-------------|-----------|----------|----------------------|-----------------------|------|-------------------|------|----|--|--|
| Points off Turnovers | 19          | 13        |          | Second Effort Points | 4                     | 9    | Bench Points      | 0    | 2  |  |  |
| Points in the Paint  | 22          | 18        |          | 3 Point Points       | 15                    | 15   | Free Throw Points | s 17 | 8  |  |  |
| 3pt Efficiency       | -23.0       | +24.2     |          | Points/Shot          | 1.20                  | 0.98 | Defensive Stops   | 32   | 30 |  |  |
| Largest Lead         | 48          | 36        | (12 pts) | Lead Changes         | 3                     |      | Number of Ties    | 1    |    |  |  |